



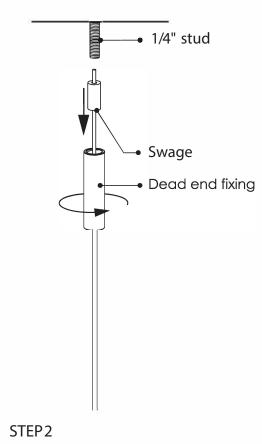
## **BAFFLES**

## SUSPENDED FIXING METHOD

1) Drill & fix off 1/4" studs (supplied for timber substrate) in appropriate anchor for application.



2) Feed swaged wire through 'dead end' and screw dead end securely onto 1/4" stud (3 off)



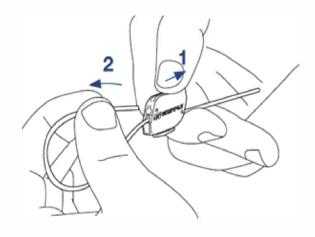
STEP 1



## **BAFFLES**

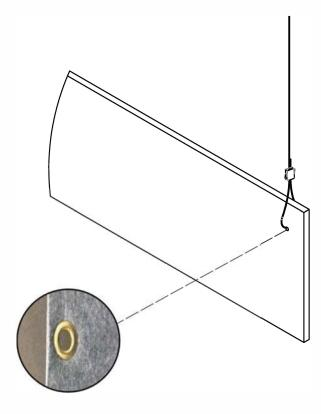
## SUSPENDED FIXING METHOD

3) Feed Gripple onto loose end of wire ensuring there is enough feed wire to feed through grommet and back to Gripple.



STEP 3

4) Loop wire through each of the 3 grommet holes located on the baffle and thread through final hole in the Gripple body. Tighten to position as required.



STEP 4

